EVER AND EVER™ V2

TYPE:

V2 SERIES SUSPENSION

PROJECT NAME:



ORDERING INFO								
Model	Length	Direct	Indirect	LED	Body Finish	Diffuser	Dimming	Voltage
OL4500V2DI (Direct Only)	○ 02: 2' ○ 04: 4'		○ 5W/FT ○ 7W/FT	○30K (3000K)	○ 01: White ○ 02: Black	○ FD (Frosted)	○ LTE (Leading/	○ 120V ○ 277V
OL4500V2IN (Indirect Only)	○ 06: 6' ○ 10W/FT ○ 08: 8' ○ Empty	○ 10W/FT ○ Empty	○35K (3500K)	○ 10: Grey		Trailing Edge Dim)		
	○ 16: 16' ○ 24: 24'		○40K	○40K (4000K)			○ 010V (0-10V)	

SPECIFICATIONS

Design

Slim profile pendant luminaire provides direct or indirect lighting. Available as single modules or continous runs suitable for interior application where general lighting is required.

Construction

Body: Extruded aluminum profile with die-cast end caps. Diffuser: PMMA frosted acrylic.

Mounting: Stainless steel suspension cable, clear power cable and die-cast canopy.

Light Source

High efficiency Osram Duris®E5 JDSR (LM-80 tested) 3000K /3500K /4000K 85 cri typical (min>80CRI). Lumen maintenance: 70% of initial lumens at 100 000 hours (L70).

Optics

Е

SHE

ATION

ECIFIC

General lighting optics.

Electrical

High efficiency electronic power supply, rated 100 000 hours 120-277V. Luminaire is supplied standard with 2 circuits (except for 2ft unit)

Dimming

Optional power supply compatible with 0-10V, Hi-lume® BUS supply dimming. Supplied standard with 1 circuit only, but 2 circuits available upon request, with additional canopy.

Mounting

5' field adjustable suspension cable, to be Installed on a standard 4" junction box.

Finish

White RAL9003, black RAL9004 or gray RAL9006 The canopy is supplied white, other finishes available on demand.



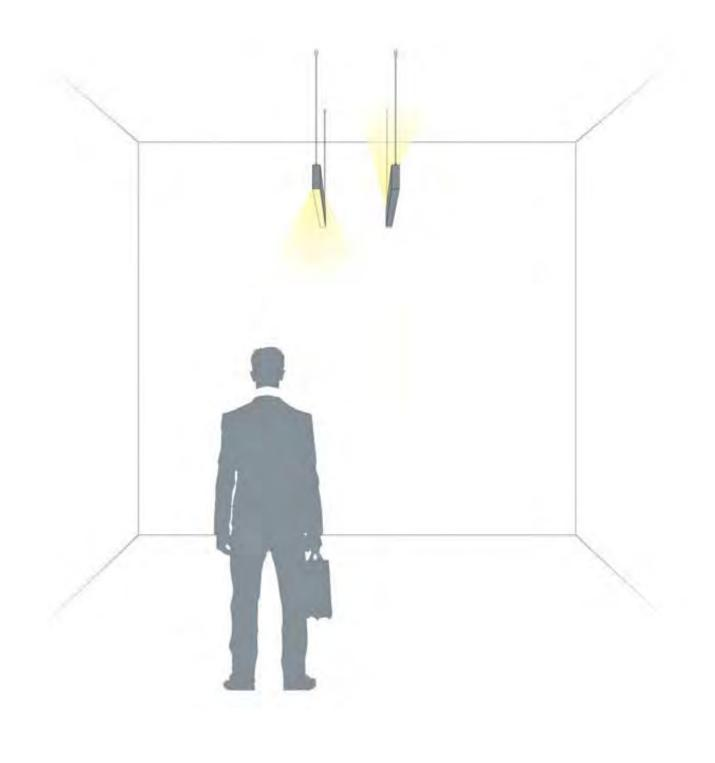
WWW.LEDOLOGY.COM Last updated: 4/27/20

EVER AND EVERTM V2

V2 SERIES SUSPENSION

PROJECT NAME:

TYPE:



SPECIFICATION SHEET

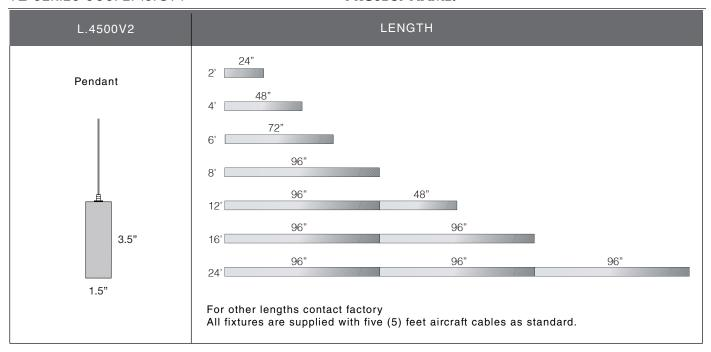
LEDOLOGY®

EVER AND EVERTM V2

TYPE:

V2 SERIES SUSPENSION

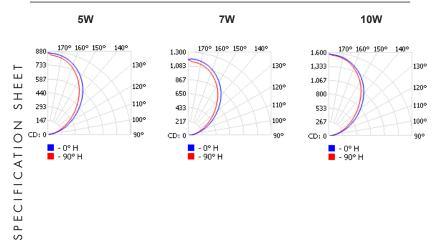
PROJECT NAME:



LIGHT OUTPUT DATA

	LOAD	30	00K
	W/ft	lm/ft	Im/W
5W (Base output)	5 W/ft	510	102
7W (Medium output)	7 W/ft	710	94
10W (High output)	10 W/ft	935	89

3000K



MULTIPLIER TABLE

Color options	Multiplier
3000K - 85CRI	1
3500K - 85CRI	1,09
4000K - 85CRI	1,19

LEDOLOGY®

ACCESSORIES AND MISCELLANEOUS OPTIONS

ACCESSORIES (TO BE ORDERED SEPARATELY) *for installation consult the instruction sheet

73' to 88'

89' to 104'



3637 - Accessory for T-Bar Mounting (White) Kits of two anchors

Length	# Of kits needed
Up to 8'	1
8' to 24'	2
25' to 40'	3
41' to 56'	4
57' to 72'	5

7

INSTALLATION OPTIONS (INCLUDED)

Default option



The aircraft cable suspension and clear power cable terminate at the canopy.

Alternate option



The aircraft cable suspension terminates in the ceiling while the clear power cable and the canopy cover can be located independently

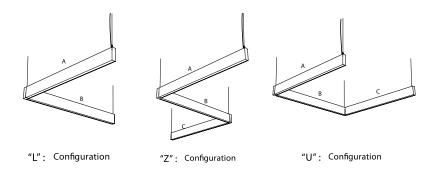
Frosted Diffuser

Made of extruded PMMA acrylic with a proprietary frosting technique. The frosted diffuser is intended to be used in Direct or Indirect lighting distributions to ensure the desired halo lighting effect.



CUSTOM CONFIGURATION OPTIONS

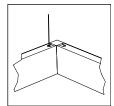
L.4500V2	CONFIGURATION
Pendant	A L: L Shape
	Z:Z Shape
	A C U:U Shape
	For other layouts contact factory. All fixtures are supplied with five (5) foot aircraft cables as standard.



L.4500V2	CONFIGURATION
Pendant	4X4 : 4' X 4'
	4X8 : 4' X 8'
	4X12 : 4' X 12'
	4X16 :4' X 16'
	8X8 : 8, X 8,
	8X12 :8'X 12'
	8X16 :8' X 16'
	For other configuration contact factory. All fixtures are supplied with five (5) foot
	aircraft cables as standard.

Angle

All angle specifications are supplied with the use of a very precise diecast joiner, ensuring a tight fit when creating L, Z, U, Rectangular and Square configurations.



· Frosted Diffuser

Made of extruded PMMA acrylic with a proprietary frosting technique. The frosted diffuser is intended to be used in Direct or Indirect lighting distributions to ensure the desired halo lighting effect.

